

The efficient method development for the analysis of proteins, peptides, and synthetic oligonucleotides with a novel hybrid reversed phase column

Introduction

The recent development of bio-pharmaceutical industry has been remarkable and an effective analytical method with higher sensitivity, superior selectivity, and increased speed has been required in the characterization of peptides, proteins and oligonucleotides by high-performance liquid chromatography (HPLC) . The method development of reversed phase HPLC requires optimization of several conditions, such as bonded-phase, column efficiency, solvent type, pH and temperature. Especially pH and buffer type is a most important parameter to control retention of biomolecules which have multiple ionic functional groups. Furthermore, temperature often becomes a key tool to achieve better peak shapes and resolution for larger molecular-weight compounds.

Although silica based reversed phase columns have been widely used for separation of biomolecules, they have low stability under alkaline conditions and a limited usable pH range. To improve the chemical stability at an expanded pH and temperature range, we have developed a new type of organic/inorganic hybrid reversed phase column, YMC-Triart C18 and YMC-Triart C8. The novel technologies of manufacturing particles and surface modification provide outstanding chemical stability and excellent peak shape for many types of compounds under a variety of mobile phase conditions.

In this poster, we will show characteristics of this new hybrid column, and some example cases of efficient method development in separation of the biomolecules such as peptides, proteins and synthetic oligonucleotides.

Features & benefits of YMC-Triart columns

- Three core technologies for particles and surface modification
- 1. A multi-layered organic/inorganic hybrid particle
- 2. A precise granulation with microreactor technology
- 3. A proprietary C18/C8 bonding and a multi-stage, multi-compound endcapping
- Outstanding chemical and physical durability over a wide pH range at a high temperature
- Symmetrical peak shapes and reproducible retention for all types of compounds under a variety of mobile phase conditions
- Improved speed and resolution in UHPLC analysis on 1.9 μm columns with operating pressure up to 100 MPa (14,500 psi)
- Superior column-to-column and lot-to-lot reproducibility provided by YMC's rigorous manufacturing control system

Base material	Multi-layered organic/inorganic hybrid
Stationary phase	Polymerically bonded C18 group (USP L1) and C8 group (USP L7)
Particle size	1.9 μm, 3 μm, 5 μm
Pore size	120 Å
Carbon loading	C18: Approx. 20%, C8: Approx. 17%
End-capping	Yes ("multi-stage end-capping" technology)
pH range	1-12
Temperature limit	70°C for pH 1-7
(Recommendation)	50°C for pH 7-12

Specification of YMC-Triart columns

Inorganic-silane layer organic-silane layer

Image structure for hybrid-silica particle

Effect of increasing temperature on peak shapes and resolution in separation of peptides and proteins

40°C

- **70°C**⁴⁰

Improvement of resolution by increasing column temperature and coupling of 1.9 µm columns

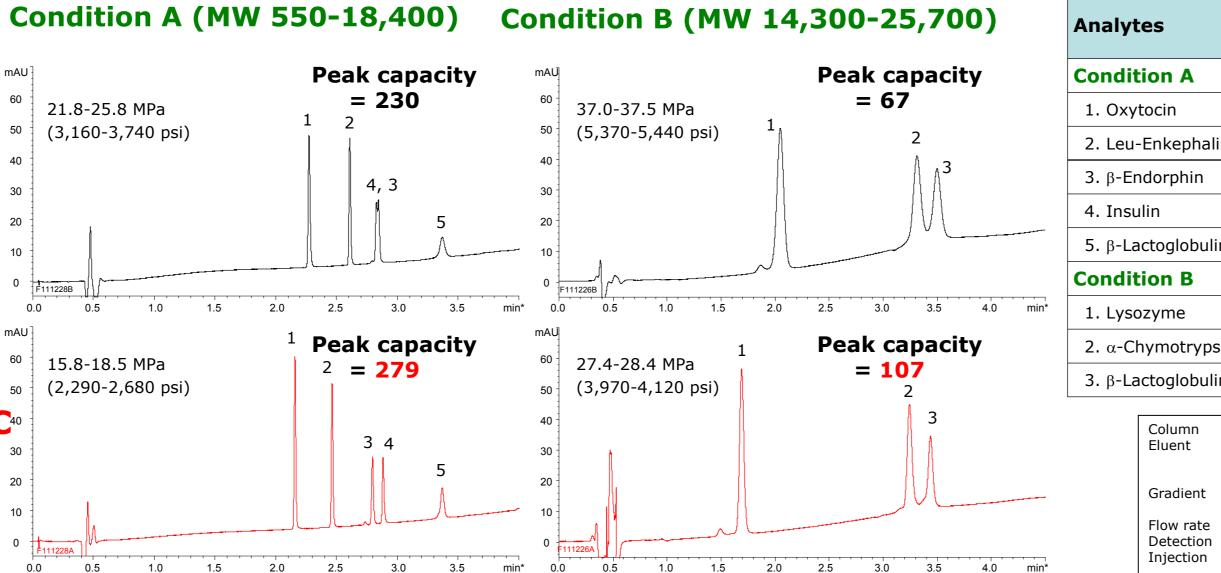
40°C

70°C

	120%
time	100%
ntion	80%
retenti	60%
initial	40%
% of i	20%
0	0%
	l

Ernest J. Sobkow¹, Noriko Shoji², Akiko Matsui², Takashi Sato², Chie Yokoyama², Takatomo Takai², and Naohiro Kuriyama² ¹YMC America, Inc., ²YMC Co., Ltd., Japan,

Comparison of separation of peptides and proteins between at 40°C and 70°C

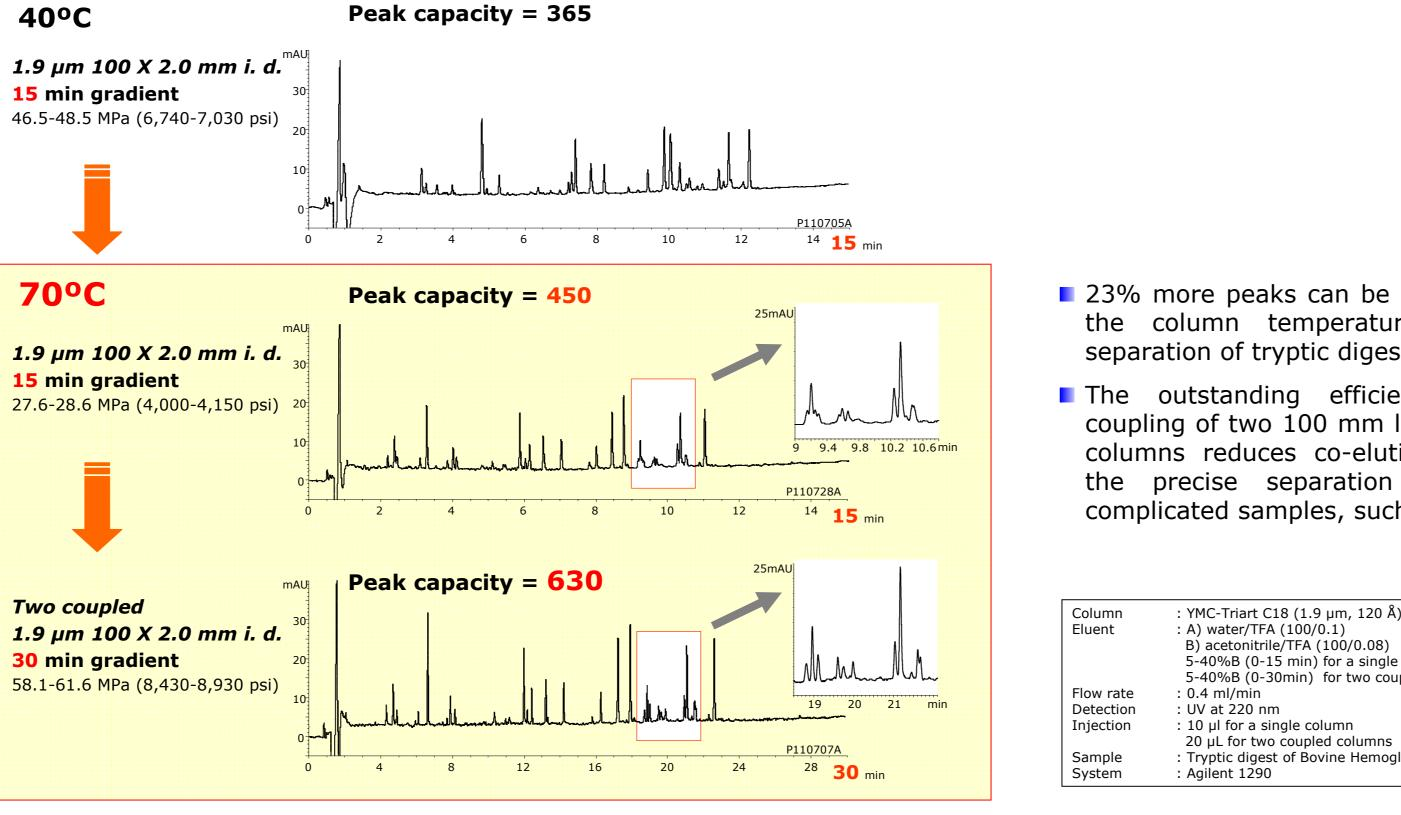


The separation of peptides and proteins with a variety of molecular weight (MW) is compared increasing column temperature from 40°C to 70°C, under the optimized mobile phase conditions containing 0.1% TFA.

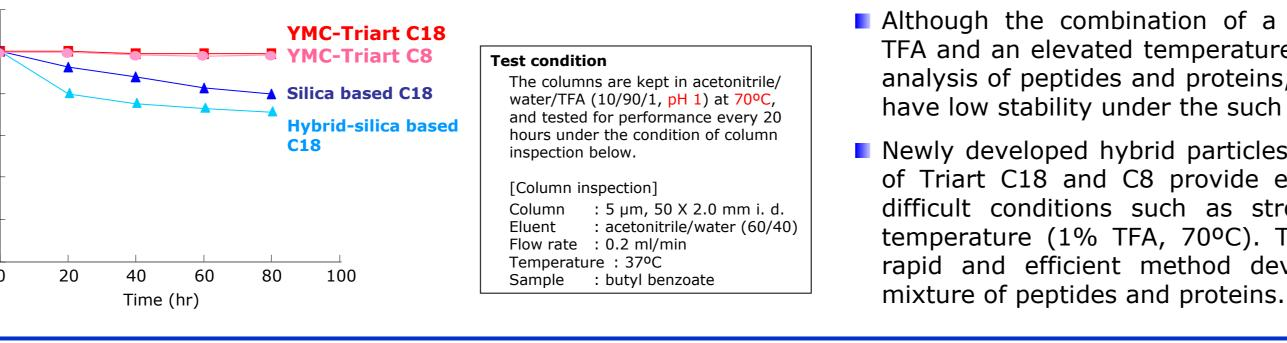
Although adding stronger solvent like IPA to acetonitrile of the mobile phase (condition B) is effective to reduce larger protein retention and improve peak shape, the molecules with MW >10,000 still result in peak broadening at 40°C, as shown in the upper chromatograms.

Increasing column temperature to 70°C provides selectivity change, sharper peaks, and therefore, improved resolution especially for larger molecules. Generally, larger molecules diffuse very slowly compared to small molecules. An elevated temperature can improve efficiency and peak shape by lowering mobile phase viscosity and improving mass transfer, and the appropriate MW range for pore size of packing materials can be more expanded than that at a lower temperature.

Temperature is a simple and effective tool to increase resolution in separation of proteins and peptides.



Comparison of retention stability of RP columns at pH 1 (1% TFA) and 70°C



	N 4347	Peak width ½ (min)	
	MW	40°C	70°C
	1,007	0.017	0.014
n	556	0.015	0.015
	3,465	-	0.016
	5,733	-	0.015
n A	18,400	0.043	0.030
		•	
	14,300	0.069	0.044
inogen	25,700	0.080	0.049
n A	18,400	0.080	0.048

- acetonitrile/IPA/TEA (50/50/0 1) condition B
- 30-60%B (0-5 min) condition
- low rate : 0.4 ml/min Detection : UV at 220 nm
- njection : 1 μ l (50 μ g/ml) condition A 1 μl (250 μg/ml) - condition B Agilent 1200

■ 23% more peaks can be resolved by increasing the column temperature to 70°C in the separation of tryptic digest of Hemoglobin.

The outstanding efficiency obtained by a coupling of two 100 mm length of Triart 1.9 µm columns reduces co-elution peaks and allows the precise separation in an analysis of complicated samples, such as peptide mapping.

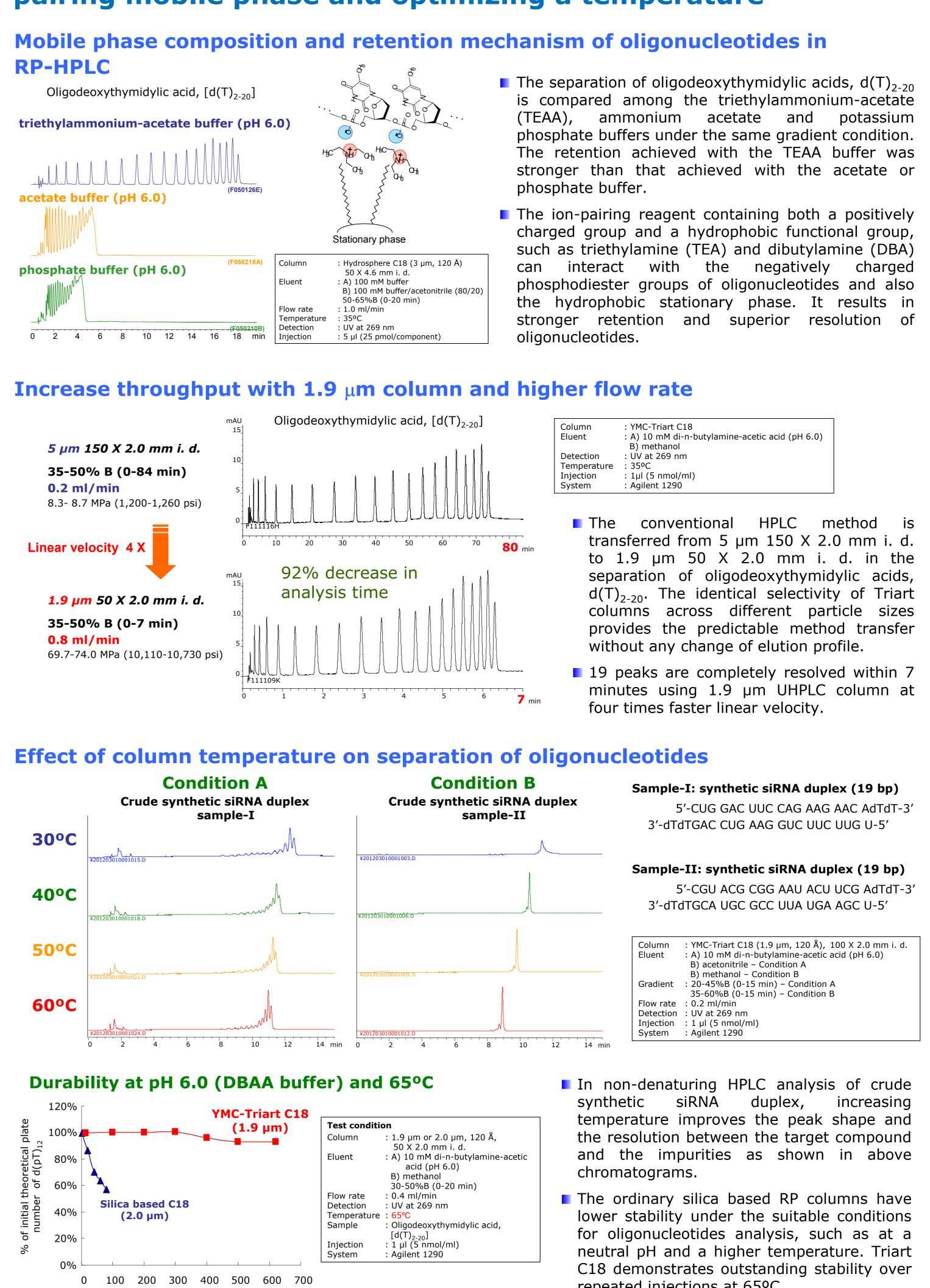
> YMC-Triart C18 (1.9 µm, 120 Å) B) acetonitrile/TFA (100/0.08) 5-40%B (0-15 min) for a single column 5-40%B (0-30min) for two coupled columns

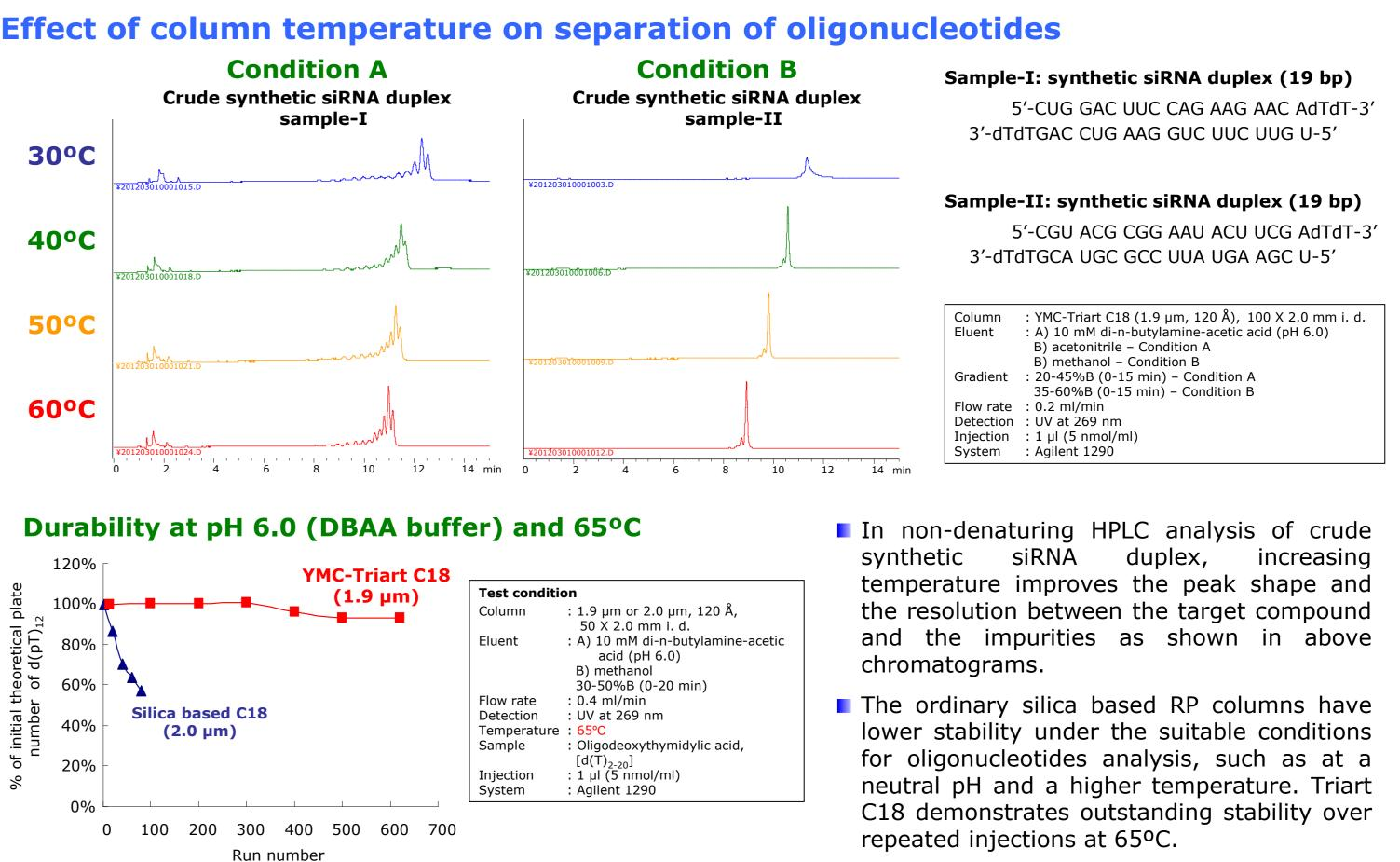
Tryptic digest of Bovine Hemoglobin

Although the combination of a mobile phase containing TFA and an elevated temperature is highly effective in the analysis of peptides and proteins, the ordinary RP columns have low stability under the such accelerated condition.

Newly developed hybrid particles and surface modification of Triart C18 and C8 provide excellent durability in the difficult conditions such as strongly acidic at elevated temperature (1% TFA, 70°C). This advantage enables a rapid and efficient method development of a complex

Effective separation of oligonucleotides by using an ionpairing mobile phase and optimizing a temperature





Conclusions

- analyses of peptides, proteins, and oligonucleotides.
- variety of biopharmaceutical compounds.



Highly sensitive, selective and reproducible HPLC methods can be developed with a novel reversed phase hybrid column using pH and temperature as key tools for optimization, in the

YMC-Triart columns offer significant advantages for simple and rapid method development of a